



US CMS Tier 1 dCache

Timur Perelmutov, Fermilab

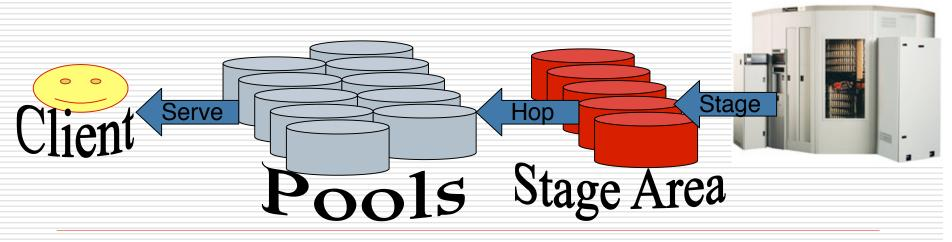
dCache Workshop, DESY, January 19, 2007



Stage Area



- □ Stage Area -11 nodes-10TB
 - Pools for staging files from tapes managed by dCache File Hopping
 - Pool-to-Pool copy to read pools
 - Limited resource tape drives running at full rate
 - Tape to Disk rate improved by 5 to 10 times!





Read/Write Area



- □ >100 nodes
- 700TB of Tape Backed pools
- □ Will Grow to 1.5 PETABYTE By September 2007
- One Gridftp server per node, used by SRM
- All pools allow both WAN and LAN access
- To improve reliability each pool has LAN and WAN queue
 - LAN Queue with 600 to 1800 active movers
 - WAN Queue with 5 to 15 active movers

Resilient Area On Worker nodes

- □ 2 Resilient Managers in the same dCache
- Worker Nodes Resilient Manager
 - PRECIOUS file
 - ~ 650 Worker nodes
 - More than 100TB
 - 3 copies of each file
- Precious Pools Resilient Manager
 - 55 TB of non-tape-backed PRECIOUS and RESILIENT pools for unmerged output
- Replica Monitoring is very useful



Central dCache Services



- Head Node functionally split between 11 nodes
 - 8 nodes run dCache Services
 - 1. Pnfs, PnfsManager, Dir
 - 2. LM, PoolManager, Broadcast, HsmController
 - 3. dCap Doors 0-2, gridFtp Door
 - 4. dCap Doors 3-6, gridFtp Door
 - 5. SRM, Pin Manager, Space Manager
 - 6. dCap Doors 7-10, gridFtp Door
 - Replic Manager, Replica Manager 2, gPlazma, Gridftp Door
 - 8. Billing, Httpd, InfoProvider, Statstics
 - 3 nodes run Monitoring, Controlling, scans



PoolManager Configuration



Name	Partition	Preferences				Heit Crowns			Pool Crowns	Pools	
Name	raruuon	Read	Write	Cache	P2p		Unit Groups			Pool Groups	Foois
LFSOnly-link	LFSOnly-section	20	20	0	20	any-protocol	world-net	LFSOnly	-	LFSOnlyPools	-
Resilient-link	Resilient-section	20	20	0	20	any-protocol	Resilient	world-net	-	ResilientPools	-
T1DiskEval-link	T1DiskEval	20	20	0	20	any-protocol	T1DiskEval	world-net	-	T1DiskEvalPools	-
read-link	read-section	10	10	0	10	any-protocol	any-store	world-net	-	readPools	-
stage-link	stage-section	0	0	100	(0)	any-protocol	any-store	world-net	-	stagePools	-
write-link	write-section	10	10	0	10	any-protocol	any-store	world-net	-	writePools	17/



Optimizations



- LoginBroker in dCache domain
- gPlazma is fully integrated with GUMS, will work with SAZ soon
- Check/Update companion info 4times/day to keep it correct (1-3 files per day out of sync)
- We do Not use info-provider, prefer SRM info+scripts
- WAN dcap is disabled by iptables
- No offsite admin access



Monitoring, Scans



- Run Scans that check for
 - Files in precious pools are precious
 - O-length files
 - E State files
 - Files not written to Enstore
 - Full crc scan every week
 - Many more scans, some minor errors are detected and fixed every day (to keep everything very clean)
- Monitoring
 - Network
 - Plots
 - SRMWatch
 - Replica Monitoring



Recommendations



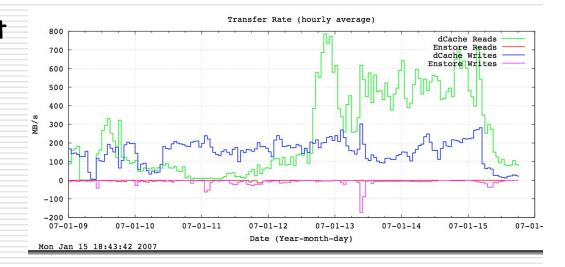
- XEN works, but fails when stressed by high rates high volume services, not used
- Absolutely no pools or doors on Pnfs, Pool Manager, SRM
- To increase reliability
 - Identical services on separate nodes
 - Separate billing, http, statistics into separate JVMs
 - Use Pnfs Companion, Separate/Isolated Postgres Data areas/disks
- Deployment of each type of pool on many nodes key to success
- No non-dCache services on dCache nodes great improvement in stability



Transfer Rates



- Snapshot of the current
 Transfer rates
- Achieve needed CMS functionality at FNAL and target transfer rates without using SRM Storage Classes
- Almost no tape reads
- Peak Rate of 2.5 GB/s
 was achieved last July
 for a few hours





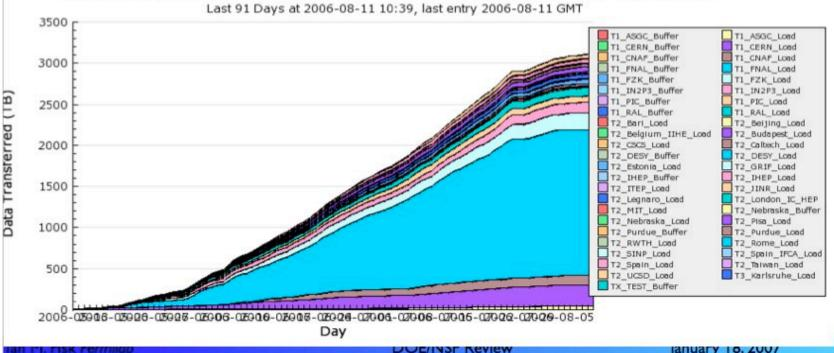
PhEDEx Transfers



Over the summer CMS was able to move over IPB of data per month over the summer during the SC4 exercises

- CMS has averaged IPB of data moved every month for the last three month
- FNAL and US Tier-2 centers have contributed significantly

PhEDEx SC4 Data Transfers By Sources matching '.._.*_(?!MSS)'





Tier-2 Centers



Tier-2s also generally met the 50% milestone

- Sum of Tier-2 capacity is similar to the total Tier-1, as indicated in the model
- Tier-2 networking is in good shape

Site	CPU (kSI2K)	Disk (TB)	WAN (Gb/s)	
Caltech	538	56	10	
Florida	519	104	10	
MIT	92	54	I	
Nebraska	347	53	0.6	
Purdue	743	184	10	
UCSD	318	98	10	
Wisconsin	547	119	10	
TOTAL	3104	668		

lan M. Fisk Fermilab DOE/NSF Review January 18, 2007 28



References



- □ Organization: http://uscms.org
- □ US-CMS T1 dCache

http://cmsdca.fnal.gov